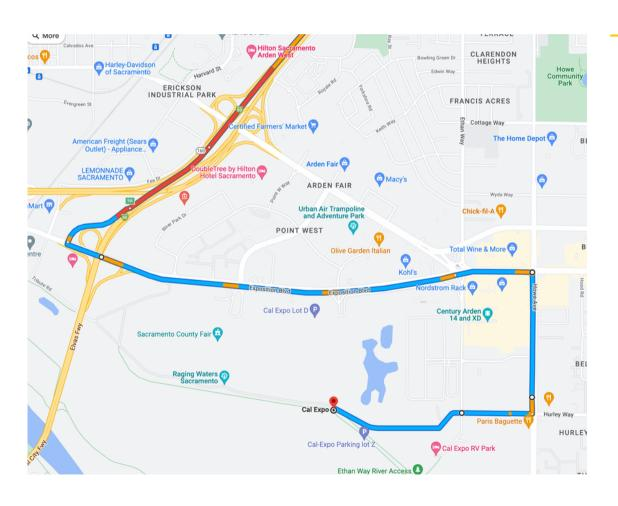
DIRECTIONS FROM HWY 80

Exhibitors should enter through GATE 12 off the corner of Hurley & Ethan Way. Proceed to the L3 parking lot past the race track and behind the Pavilion. Parking passes are not required for move-in, only during show hours.

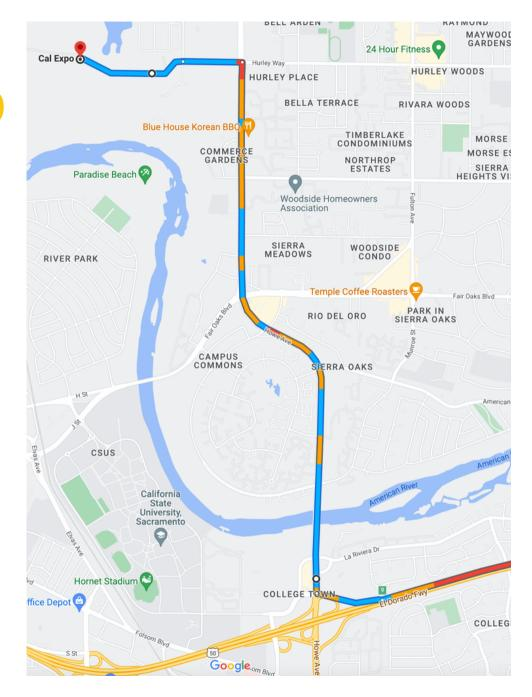


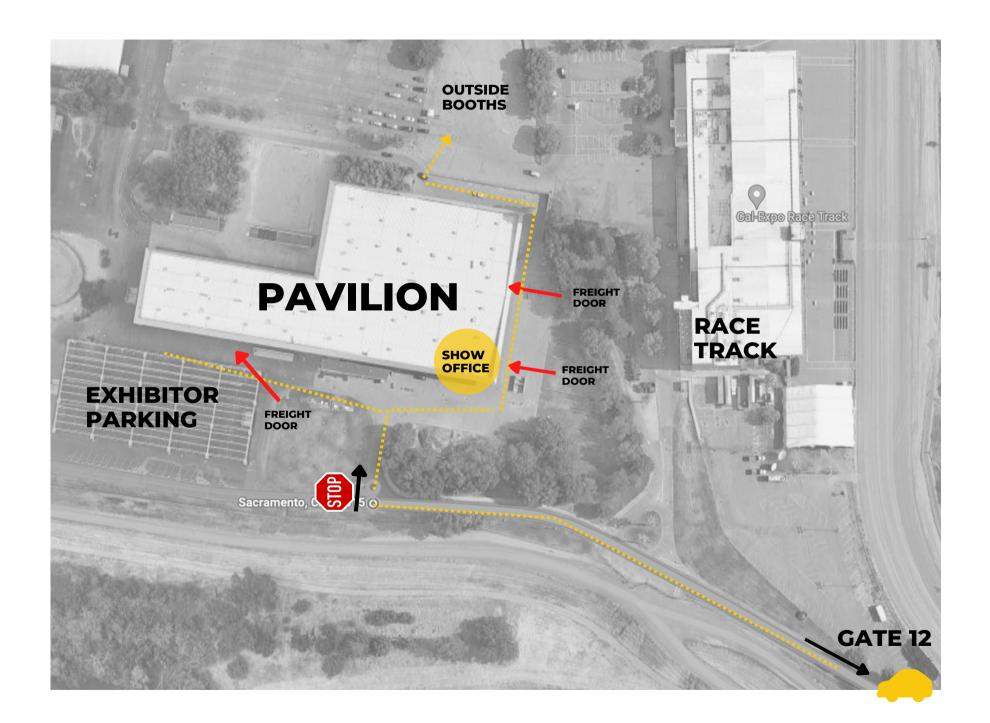
- 1.Exit HWY 80
- 2. Drive east on Exposition Boulevard
- 3. Turn right onto Ethan Way.
- 4. Pass The Container Store, Home Goods, and Halmark drive on the left.
- 5. Turn right at the stoplight on Hurley Way to get to Gate 12
- 6.Enter through Gate 12
- 7.Go past the Race track on the right
- 8. Turn right when you see the Pavilion building (the first building after the race track arena).

DIRECTIONS FROM HWY 50

Exhibitors should enter through GATE 12 off the corner of Hurley & Ethan Way. Proceed to the L3 parking lot past the race track and behind the Pavilion. Parking passes are not required for move-in, only during show hours.

- 1. Exit HWY 50
- 2. Drive north on Howe Ave for about 12 minutes
- 3.Turn Left onto Ethan Way (after the Dutch Bros & Chevron)
- 4. At the next stoplight, Hurley Way will dead end at Gate 12.





ENTRANCE (MAIN GATE/TICKET BOOTH)

PAVILION PARYWAY (OUTSIDE SPACE)

PAVILION (MAIN BUILDING)

